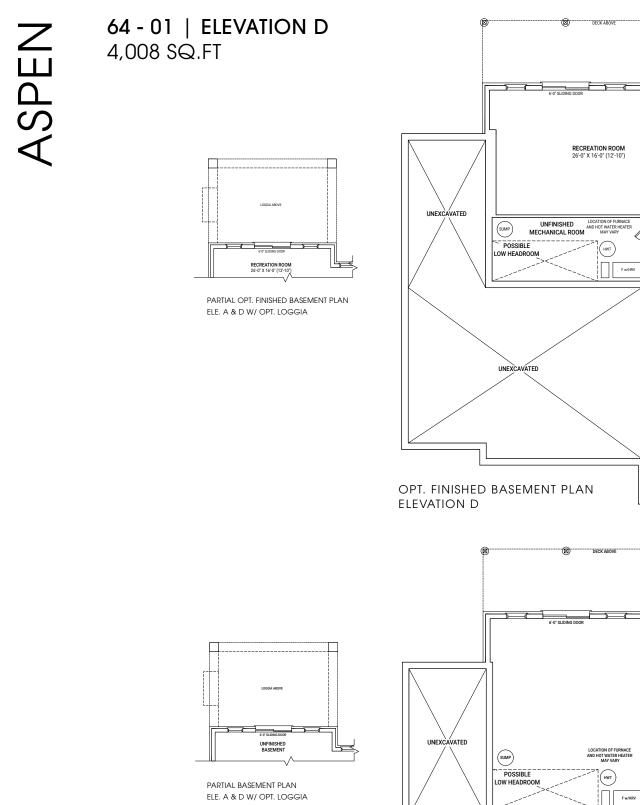
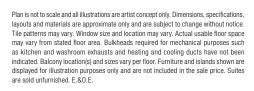
64 - 01 | ELEVATION D | 4,008 SQ.FT



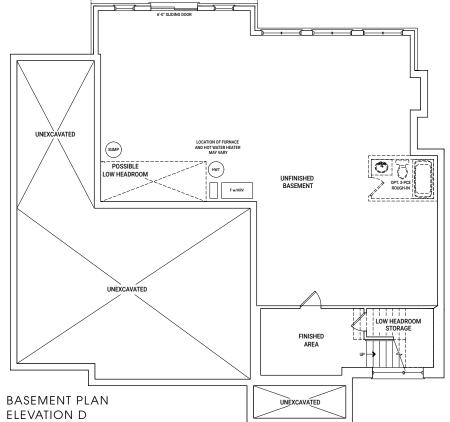


ELEVATION A 4,015 SQ.FT





THE SUMMIT



FINISHED AREA

UNEXCAVATED

-1

BEDROOM 5 12'-10" X 12'-0"

0

BEDROOM 6 13'-0" X 10'-11"

LOW HEADROOM STORAGE



Ø

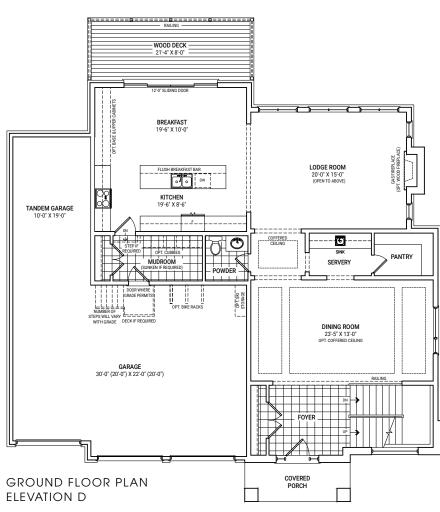
ค

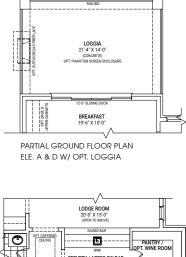
ENSUITE

GUEST ROOM 9'-10" X 10'-8" 0 NUMBER OF STEPS WILL VAP GARAGE 30'-0" (20'-0") X 22'-0" (20'-0") OR CONTINUATION REFER TO GROUND FLOOR ELEV. 'A' PARTIAL GROUND FLOOR PLAN ELE. A & D W/ OPT. GUEST ROOM

ELEVATION D









PARTIAL GROUND FLOOR PLAN ELE. A & D W/ OPT. APRES SKI & OPT. WINE ROOM